

## III - DATA SHEET

## BDTW2x5 — SOCKET WELD-IN PROCESS CONNECTION

Badotherm thermowell model TW2x5 is a bar stock, solid machined type thermowell with a socket weld-in process connection. The construction is available with straight, stepped, or tapered stem. The standard material is AISI 316(L) and optionally various exotic materials are available. Thermowells are designed to protect the temperature bulb from corrosive effect, extreme pressure, or other process conditions. It also allows replacing the temperature instrument without disturbing the process.

#### **STANDARD EXECUTION**

Type Thermowell Bore size Length Process connection bar stock AISI 316(L) 6.5 mm customer specific socket weld-in



#### **PROCESS CONNECTIONS**

	size (Di)
3/4"	26.7
1"	33.4
1.5"	48.3

All dimensions in mm

### INSTRUMENT CONNECTIONS, CONSTRUCTION, AND BORE SIZE

size (F1)	norm	
1/2"	NPT	female
1/2"	BSP	female
3/4"	NPT	female
3/4"	BSP	female
M18x1.5	METRIC	female
M20x1.5	METRIC	female
M27x2.0	METRIC	female

construction
straight (TW215)
stepped (TW225)
tapered (TW235)

bore size (d)	
6.2	10.0
6.5	10.5
7.0	11.0
8.0	12.0
8.5	12.5
9.0	
All dimonsions i	n mm

### WETTED PART MATERIALS AND THREADS

stem material
AISI 316(L)
AISI 321
Inconel 625
Inconel 825
Duplex 2205
Super Duplex 2507
Hastelloy C-276
Monel 400

threads	norms
NPT	ANSI B1.20.1
BSP	ISO 228
METRIC	ISO 965

## **O**PTIONS

- inside pressure test
- stainless steel plug & chain
- thermowells > 610 mm
- wake frequency calculation per ASME PTC 19.3 TW-2010

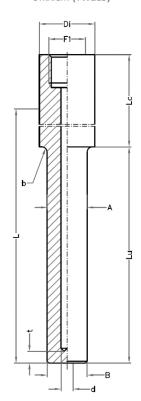


## III - DATA SHEET

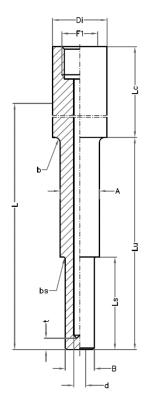
# BDTW2x5 — SOCKET WELD-IN PROCESS CONNECTION

### **DRAWING AND DIMENSIONS STANDARD EXECUTIONS**

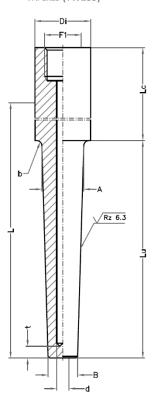




## STEPPED (TW225)



## TAPERED (TW235)



size	Α	В	min / max	b	bs1	d	Di	L	Lc	Ls <sup>1</sup>	Lu	t
3/4"	21	16	12.6 / 27.6	3	3	6.5	26.7	L <sub>u</sub> + 12.5	50	120	various	8
1"	21	16	12.6 / 33.4	3	3	6.5	32.1	L <sub>u</sub> + 12.5	50	120	various	8
1.5"	21	16	12.6 / 48.3	3	3	6.5	48.3	L <sub>u</sub> + 12.5	50	120	various	8

All dimensions in mm

Dimensions based on standard execution d=6.5

For restrictions see table dimensional limits

## DIMENSIONAL LIMITS FOR STRAIGHT, TAPERED, AND STEPPED THERMOWELLS

## STRAIGHT AND TAPERED

description	symbol	minimum	maximum
unsupported length	L	63.5	610
bore diameter	d	6.1	21
tip diameter	В	12.6	46.5
taper ratio	B/A	0.6	1
bore ratio	d/B	0.2	0.7
aspect ratio	L/B	2	
minimum wall thickness	(B-d)/2	3	
and the second s			

### STEPPED

description	symbol	minimum	maximum
unsupported length	L	127	610
bore diameter	D	6.1	6.7
tip diameter	В	12.7 and 22.2	
step diameter1	B/A	0.5	0.8
step diameter <sup>2</sup>	B/A	0.6	0.9
length ratio	Ls/L	0	0.6
minimum wall thickness	(B-d)/2	3	

All dimensions in mm

For tapered executions L > 240 mm; there will be a tapered section (max length of 240 mm) and a straight section (L - 240 mm)

<sup>1</sup>Step diameter ratio, for B=12.7

 $^{2}$  Step diameter ratio, for B=22.23

<sup>&</sup>lt;sup>1</sup> only applicable for stepped executions



### Holland – United Kingdom – Romania – India – Thailand – Dubai

To our knowledge, the information contained herein is accurate as of the date of this document. However neither Badotherm, nor its affiliates makes any warranty, express or limited, or accepts any liability in connection with this information or its use. This information is for technical skilled persons at their own discretion and risk and does not relate to the use of this product in combination with any other product. The user alone finally determines suitability of any information or material in contemplated use, the manner of use and whether any patents are infringed. This information gives typical properties only.

Badotherm reserves the right to make changes to the specifications and materials without prior notice. The latest version of the datasheet can be found on www.badotherm.com.

 $\ \odot$  2001 Badotherm, all rights reserved. Trademarks and/or other products referenced herein are either trademarks or registered trademarks of Badotherm.

modified 31-10-2014 page 3 of 3